


Orienteering Event Safety Plan

Needle Vista Superstition Mountains, Arizona




Event Director		Cell:	
Cell Reception	Coverage maps indicate cell phone reception is 0 to 1 b southbound on Hwy 88. Youngberg area can have up to		
Emergency Medical Service	Ambulance Police Fire Search	911 (reception is spotty and unreliable)	
For Responders	Event Location - Registr	ation Table	
	Weavers Needle Vista Viewpoint Parking Lot, High	way 88, ½ mile north of milepost 203	
Event Location (UTM)	456887.5, 3706330.3		
Event Location (Lat/Long)	33.495623, -111.464122 33°29'44.2"N 111°27'50.8"W		
Event Location (Directions)	 US 60 (Superstition Freeway) east to Apache Junction, Exit at Idaho Road and turn north to Apache Trail (Hwy 88), Drive about 7.2 miles NE along Hwy 88 to the signed Needle Vista turnoff. The turnoff is about 1/2 a mile past milepost 203. Look for the orange and white sign on the east side of the road. 		
Contacts			
Local Emergency Room Hospital	Banner Goldfield Medical Center (480) 733-3300 2050 W Southern Ave Apache Junction, AZ	Approximately 11 miles Directions: see Attachment 1	
Park Ranger	Mesa Ranger Station (480) 610-3300 - non emergency 5140 E Ingram St, Mesa, AZ		
Police Department	Apache Junction Police Department, (480) 982-8260 – non emergency 1001 N Idaho Rd, Apache Junction, AZ		
Fire Department	Apache Junction Fire District Station 261, (480) 982-4440 1135 W Superstition Blvd, Apache Junction, AZ		



Orienteering Event Safety Plan

Needle Vista Superstition Mountains, Arizona

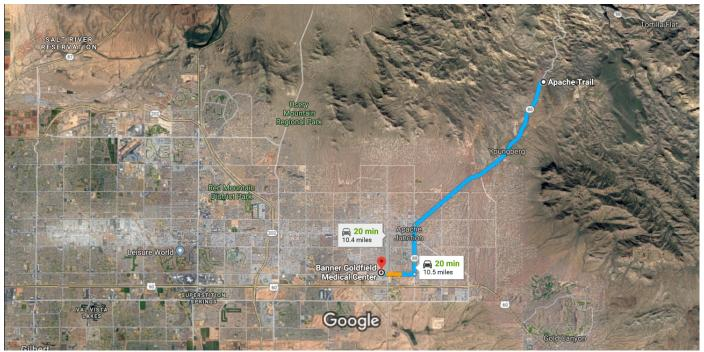


Attachment 1 Map to Local Emergency Hospital



Apache Trail, Apache Junction, AZ 85119 to Banner Goldfield Medical Center

Drive 10.5 miles, 20 min



Imagery ©2018 Google, Map data ©2018 Google 2 mi

Apache Trail

Apache Junction, AZ 85119

1	1.	Head north toward AZ-88 W	– 338 ft
4	2.	Turn left onto AZ-88 W/N Apache Trail	– 556 ft – 7.4 mi
4	3.	Turn left onto N Idaho Rd	
r	4.	Turn right onto W Southern Ave 1 Destination will be on the right	– 1.8 mi
			- 1.2 mi

Banner Goldfield Medical Center

2050 W Southern Ave, Apache Junction, AZ 85120

These directions are for planning purposes only. You may find that construction projects, traffic, weather, or other events may cause conditions to differ from the map results, and you should plan your route accordingly. You must obey all signs or notices regarding your route.

1 of 1 2/6/18, 12:11 PM